ONE SOLUTION FOR ALL GENSET APPLICATIONS





COMMUNICATIONS

Ethernet port (10/100Mb) **GSM-GPRS** Internal GPRS modem (optional) **Embedded web server** Web monitoring Web programming **Central Monitoring through internet** SMS message sending E-mail sending Free PC software: Rainbow Plus Free Central Monitoring (2 years) Modbus RTU through RS-485 **Modbus TCP/IP SNMP USB Host USB** Device RS-485 port, adjustable baud rate **RS-232** Micro SD card slot J1939-CANBUS



The D-700 is a next generation synchronizing genset controller capable of every communication and functionality.

Easy commissioning is achieved with automatic learning feature.

FUNCTIONALITIES

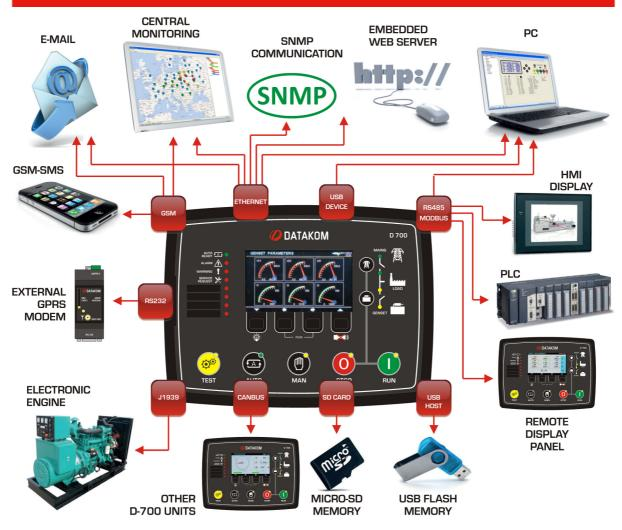
Multi genset synch and load share Mains synchronization Single genset parallel with mains AMF unit with uninterrupted transfer ATS unit with uninterrupted transfer Remote start controller Manual start controller Engine controller Remote display & control unit

TOPOLOGIES

2 phases 3 wires, L1-L2 2 phases 3 wires, L1-L3 3 phases 3 wires, 2 CTs 3 phases 3 wires, 2 CTs (L1-L2) 3 phases 3 wires, 2 CTs (L1-L3) 3 phases 4 wires, star 3 phases 4 wires, delta 1 phase 2 wire



COMMUNICATIONS



TECHNICAL SPECIFICATIONS

Alternator voltage: 0 to 300 V-AC (Ph-N) Alternator frequency: 0-600 Hz. Mains (Busbar) voltage: 0 to 300 V-AC (Ph-N) Mains (Busbar) frequency: 0-600 Hz. Topology: 1-2-3 phases, with or without neutral DC Supply Range: 8.0 to 36.0 V-DC. V-A-cos Accuracy: 0.5% + 1 digit kW-kVA-kVAr Accuracy: 1.0% + 1 digit Current consumption: 500 mA-DC max. Current Inputs: from current transformers. ../5A. Digital inputs: input voltage 0 to 36 V-DC. Analog input range: 0-5000 ohms. DigitalOutputs: Protected mosfet semiconductor outputs, rated 1Amp@28V-DC Cranking dropouts: survives 0V for 100ms. Magnetic pickup voltage: 0.5 to 50Vpk. Magnetic pickup frequency: 0 to 20000 Hz. GOV Control Output: 0-10V-DC AVR Control Output: ±5V-DC, fully isolated Charge Alternator Excitation: 2W. **Display Screen:** B/W versions: 2.9", 128x64 pixels TFT versions: 4.3", 480x272 pixels Ethernet Port: 10/100 Mbits

USB Device: USB 2.0 Full speed

USB Host: USB 2.0 Full speed

RS-485 Port: selectable baud rate RS-232 Port: selectable baud rate Data Link Port: Fully Isolated CANBUS Operating temperature: -20 °C to 70 °C (-4 to +158 °F) Storage temperature: -40 °C to 80 °C (-40 to +176 °F) Maximum humidity: 95% non-condensing. IP Protection: IP54 from front panel, IP30 from the rear. Dimensions: 243 x 183 x 47mm (WxHxD) Panel Cut-out Dimensions: 216 x 156 mm minimum. Weight: 700 g /1.55lb (approx.) Case Material: High Temperature, non-flammable ABS/PC Installation: Flat surface mounting on a Type 1 enclosure. Rear retaining plastic brackets. **EU Directives Conformity** -2006/95/EC (low voltage) -2004/108/EC (electro-magnetic compatibility) Norms of reference: EN 61010 (safety requirements) EN 61326 (EMC requirements) **UL Compatibility:** UL 508 - Industrial Control Equipment CSA Compatibility: CAN/CSA C22.2 No. 14-2005 - Industrial Control Equipment

EMBEDDED WEB SERVER

The embedded web server is available through the Ethernet port. It provides monitoring, remote control, event record display and parameter setup.

WE	B Scad	а			5
Measurem	ents Coun		vents	Alarms	Parameters
MAINS		GENSET		ENGINE	
L1 Volt	231 V	L1 Volt	231 V	Speed	1500 Rpr
L2 Volt	224 V	L2 Volt	224 V	Run Hours	1352.5h
L3 Volt	222 V	L3 Volt	223 V	Fuel Level	51 %
L12 Volt	393 V	L12 Volt	394 V		156 °F
L23 Volt	389 V	L23 Volt	391 V	Engine Tem	p 69°C
L31 Volt	390 V	L31 Volt	392 V		°F
L1 Amps	0 A	L1 Amps	0 A	Canopy Tem	p °c
L2 Amps	A 0	L2 Amps	0 A		52.2 Ps
L3 Amps	0 A	L3 Amps	0 A	Oil Press	3.6 Ba
Tot kW	0 kW	Tot kW	0 kW		156 °F
Tot kVAr	0 kVAr	Tot kVAr	0 kVAr	Oil Temp	69 °C
Tot kVA	0 kVA	Tot kVA	0 kva		
PowFactor	0.00 ind	PowFactor	0.00 ind	Battery	13.8 Vd
Frequency	50.0Hz	Frequency	50.0 Hz	Charge Inp	0.0 Vd

RAINBOW PLUS PROGRAM

The Windows based Rainbow Plus program allows monitoring, remote control, event record display and parameter setup. It connects through USB, RS-485 and Internet.



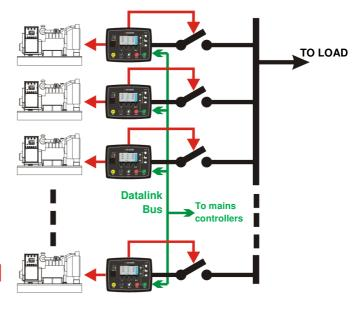
RAINBOW SCADA PROGRAM

The Rainbow Scada central monitoring program runs on server and supports up to 30.000 units on a single screen. It allows monitoring, control and remote parameter setup through internet.



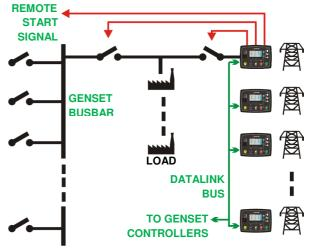
MULTI GENSET SYNCHRONIZATION

Up to 48 gensets may be paralleled on the same busbar. Smart load management is standard feature.



MAINS SYNCHRONIZATION

Up to 16 mains controller per system are supported . Mains controllers provide the REMOTE START signal and control synchronization with mains of the complete genset system.



SINGLE GENSET PARALLEL WITH MAINS

The controller supports synchronization and parallel operation with mains. Supported features include soft transfer, peak lopping, peak shaving and power export.



TYPICAL CONNECTIONS

